

CONNECTED TO INNOVATION



Compressed air

Closed-drum	hose ree	ls / STEEL		
	Reference	Hose diameter	Hose length	Page
R	DSF	dia. 8 × 11 mm dia. 10 × 14 mm	3 m 5 m	8
<u>A</u>	DMF	dia. 8 × 12 mm	10 m	10
ſ	DRF	dia. 8 × 12 mm dia. 10 × 14 mm	10 m 12 m 15 m	11
	DRFB	dia. 8 × 12 mm dia. 10 × 14 mm	10 m 12 m 15 m	13
	DPF DPF SM	dia. 8 × 12 mm dia. 10 × 14 mm	10 m 12 m	15
	DGF	dia. 8 × 14 mm dia. 10 × 17 mm dia. 13 × 20 mm	10 m 15 m 20 m	16
Closed-drum	hose ree	ls / STAINI	ESS S	TEEL
	Reference	Hose diameter	Hose length	Page
Q	DSFI	dia. 8 × 12 mm	5 m	9
(CS	DRFI	dia. 10 × 14 mm	12 m	12
	DRFINB	dia. 10 × 14 mm	12 m	14

Open-drum hose reels / STEEL dia. 8×14 mm 10 m DMO dia. $10 \times 17 \text{ mm}$ 15 m 17 dia. $13 \times 20 \text{ mm}$ 20 m dia. $10 \times 17 \text{ mm}$ 10 m DGO 18 dia. 13 \times 20 mm 20 m dia. $16 \times 23 \text{ mm}$ 25 m 20 m dia. 13×20 mm DLO 19 dia. $16 \times 23 \text{ mm}$ 25 m dia. $19 \times 27 \text{ mm}$ 30 m DVO dia. $10 \times 14 \text{ mm}$ 25 m 20 Portable hose reel dia. $8 \times 12 \text{ mm}$ 30 m DMP 21 dia. $10\times14~mm$ 25 m

Water

Open-drum hose reels / STEEL										
	Reference	Hose diameter	Hose length	Page						
	DMO LS	dia. 16 \times 24 mm	10 m	22						
	DGO LS	dia. 16 × 24 mm	15 m	22						
P	DLO LS	dia. 16 × 24 mm dia. 19 × 27 mm	20 m 25 m	22						

Open-drum hose reels / STAINLESS STEEL

	Reference	Hose diameter	Hose length	Page
BU	DMOI LS	dia. 16 × 24 mm	10 m	23
B	DGOI LS	dia. 16 × 24 mm	15 m	23
31	DLOI LS	dia. 16 × 24 mm dia. 19 × 27 mm	20 m 25 m	23

Contents

ł

2 Hose

High pressure hot water

Open-drum hose reels / STEEL									
	Reference	Hose diameter	Hose length	Page					
	DMO HP	5/16" dia. 8 × 15 mm	15 m	24					
	DGO HP	5/16" dia. 8 × 15 mm	20 m	24					
Open-drum hose reels / STAINLESS STEEL									
Open-drum h	iose reels	/ STAINLE	ESS ST	EEL					
Open-drum h	Reference	/ STAINLE Hose diameter	Hose length	EEL Page					
Open-drum h		Hose	Hose						

Hose reels without hose

Hose reels w	vithout hose	
	Reference	Page
	DMO N - DMO NI - DGO NI - DMO NHP - DGO NHP - DMO NHPI - DGO NHPI	28

Grease, oil, gas

Drum hose re	Drum hose reels for grease and oil									
	Reference	Hose diameter	Hose length	Page						
	DMO GR	dia. 6.3 × 15.5 mm	10 m 15 m	26						
	DGO GR	dia. 6.3 × 15.5 mm	20 m	26						
A A	DMO OIL	dia. 12.7 × 19 mm	10 m	26						
	DGO OIL	dia. 12.7 × 19 mm	15 m 20 m	26						
Drum hose re	el for gas									
	DGO SIC DGO OA	dia. 10 × 17 mm	15 m	27						

Accessories

Swivel mounting brackets								
	Reference	Hose reel model	Page					
ALL C	DMO PIV2 DGO PIV2 DLO PIV	Bracket for DMO Bracket for DGO Bracket for DLO	29					
	DMOI PIV2 DGOI PIV2 DLOI PIV	Bracket for DMOI Bracket for DGOI Bracket for DLOI	29					



The advantages that make the difference

Automatic hose reels are **essential equipment** for an **efficient workshop**. They **save time** and enable flexible distribution hoses to be used in total **safety and comfort**.

Available for the following fluids:

- compressed air,
- cold water and hot water at high and low pressure,
- oil, grease,
- oxygen and acetylene,

Prevost's comprehensive range of hose reels meets all requirements.

DESIGN

Our extensive experience in the methods and techniques used to manufacture our hose reels ensures that they offer longlasting reliability with no premature wear. The reels are fitted with appropriate hoses for the fluids carried:

- compressed air
- cold water and hot water, at high and low pressure
- grease and oil
- oxygen and acetylene.

The technology and the quality of the materials ensure that the reels are robust and effective.

◄ RETURN SPRING

The return spring system effortlessly winds the hose back into the reel housing. This extends the service life of hoses by ensuring that they are not left lying on the floor, where they would be exposed to contaminants, abrasion and a risk of crushing.

TWIST PROTECTION

A twist protection system on the outlet connector ensures that the hose will not fold during use. Made from lightweight polyamide, the system prevents impact damage to hoses. Stainless steel reels feature stainless steel twist protection.

QUICK CONNECTION FITTINGS

Compressed air hose reels feature **prevo S1** quick safety couplings, offering hose whip protection and enabling single-press depressurisation and disconnection of pneumatic tools in total safely.

The range features various types of couplings:

- 6 mm, 7.4 mm, 8 mm and 11 mm clearance depending on the hose size and the corresponding air flow
- various profiles (British profile, 7.2/7.4 mm, ISO B, ARO, etc.) meeting the needs of international markets



CONTROLLED HOSE RETURN SYSTEM

(marked with a yellow travel limit stop) The DRFB range features a braked return system which optimises operator safety and safeguards the work area. The brake ensures that the hose is reeled in smoothly and progressively. This means that users can safely let go of a hose without it being reeled in unexpectedly fast.



WALL-MOUNTED OR OVERHEAD INSTALLATION

Our hose reels can be mounted on a wall, overhead or fitted on a trolley, depending on the workshop layout, always ensuring good reach. A carefully placed reel reduces workshop clutter and increases productivity and convenience.

STOP CATCH

The reel mechanism includes a catch system that locks the hose at the length needed for the operator's work. This avoids the operator being hampered by heavy, cumbersome lengths of hose. Pulling on the hose releases the catch, enabling the return spring to automatically wind the hose back into the reel.

SWIVEL OR FIXED MOUNTING BRACKET

All closed-drum reels (except DGF) feature swivel mounting brackets enabling the unit to rotate through 180°.

Open-drum reels feature fixed mounting brackets, but can also be fitted with 140° swivel brackets (optional references, see page 29) with mounting dimensions identical to those of fixed brackets.





TRAVEL LIMIT STOP

2 prevost

When the hose reel is not in use, the travel limit stop can be adjusted to set the length of hose that the user wishes to leave outside the housing. The position of the travel limit stop can be altered easily.



SUPPLY HOSE

The hose reel is connected to the supply network via a supply hose provided with the reel, attached to a 360° rotating coupling fitted as standard.



STEEL HOUSING

The housing is made from cold-stamped steel which is then hot galvanised and coated with a UV-resistant polyester powder coating. This technology ensures that housings are robust and offer high corrosion resistance while remaining environmentally friendly.



STAINLESS STEEL HOUSING

Reels with AISI 304 stainless steel housings can be used in all environments, particularly those where corrosion resistance is important, including the food processing industry, slaughterhouses, institutional facilities, swimming pools, and so on.





Closed-drum hose reels



COMPRESSED AIR										
	DSF	DSFI	DMF	DRF	DRFI	DRFB	DRFINB	DPF	DGF	
Housing	Steel	Stainless steel	Steel	Steel	Stainless steel	Steel	Stainless steel	Steel	Steel	
Hose return						Controlled r	eturn system			
Hose	PU	PU	PU	PU/PVC	PU/PVC	PU/PVC	PU/PVC	PU	Rubber	
Bracket		Swivel								
Air inlet		Supply hose: 1 m ing coupling on ho		Supply hose: 1 m Rotating coupling under plastic cover				Supply hose: 1 m Rotating coupling on housing		
Hose diameter (mm)	8 × 11 10 × 14	8 × 12	8 × 12	8 × 12 10 × 14	10 × 14	8 × 12 10 × 14	10 × 14	8 × 12 10 × 14	8 × 14 10 × 17 13 × 20	
Hose length (m)	3 5	5	10	10 12 15	12	10 12 15	12	10 12	10 15 20	
Pages	8	9	10	11	12	13	14	15	16	



Open-drum hose reels



		COMPRESSED AIR - WATER - GREASE - OIL - OXYGEN - ACETYLENE										
	DMO	DGO	DLO	DVO	DMP	DMO LS	DGO LS	DLO LS	DMOI LS	DGOI LS	DLOI LS	
Application		Air Low pr						Low press	sure water			
Drum				St	eel					Stainless steel		
Hose	Rubber P				U	Rubber						
Bracket	Fixed - optional swivel bracket available				Mobile	Fixed - optional swivel bracket available						
Air inlet	1 m sup	oply hose - Rota	ating coupling o	on drum	Adaptor	1 m supply hose - Rotating coupling on drum						
Hose dia. (mm)	8 × 14 10 × 17 13 × 20	10 × 17 13 × 20 16 × 23	13 × 20 16 × 23 19 × 27	10 × 14	8 × 12 10 × 14	16 × 24	16 × 24	16 × 24 19 × 27	16 × 24	16 × 24	16 × 24 19 × 27	
Hose length (m)	10 - 15 - 20	10 - 20 - 25	20 - 25 - 30	25	25 - 30	10	15	20 - 25	10	15	20 - 25	
Pages	17	18	19	20	21	22	22	22	23	23	23	

	DMO HP	DGO HP	DMO HPI	DGO HPI	DMO OIL	DGO OIL	DMO GR	DGO GR	DGO OA	
Application		High pressure water				il	Gre	ase	Oxy./Acety.	
Drum	St	Steel Stainless steel				Steel				
Hose		Rubber								
Bracket				Fixed - opti	onal swivel brack	et available				
Air inlet				Rotating coup	oling on drum		1 m supply hose			
Hose dia. (mm)	5/16" - 8 x 15	5/16" - 8 x 15	5/16" - 8 x 15 5/16" - 8 x 15	5/16" - 8 x 15	12.7 × 19	12.7 × 19	6.3 × 15.5	6.3 × 15.5	10 × 17	
Hose length (m)	15	20	15	20	10	15 - 20	10 - 15	20	15	
Pages	24	24	25	25	26	26	26	26	27	



DSF

Hose reels for compressed air

Lightweight, compact model for individual distribution of compressed air in the workplace.

Air supply to portable pneumatic tools and for close work.

Hose reel fitted with a tough, flexible polyurethane hose.

CHARACTERISTICS

- Galvanised steel housing with UVresistant polyester-based electrostatic coating, treated steel spring
- Polyurethane hose with fabric braid
- 180° swivel bracket, wall or overhead mounting
- Air inlet: connected to the 360° rotating coupling at the centre of the housing, via the 1 m supply hose provided
- Temperature: -15°C to +40°C





OUTLET COUPLING *

Air outlet fitted with a **prevo S1** quick safety coupling, offering hose whip protection and enabling single-press depressurisation and disconnection of pneumatic tools.

• prevo S1 BSI quick safety coupling

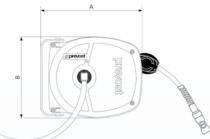


ISO 6150 series B.



• prevo S1 ESI quick safety coupling Coupling profile: European 7.2 - 7.4 mm profile





Reference	^	В	Hose diameter	Hose length	Air outlet quick connection fitting	Rotating supply hose	Hose reel outlet	Flow rate	Pressure	Weight
Relefence	A		mm	m		mm	thread	l/min at 6 bar	bar	kg
DSF 0805BS	275	218	8 × 11	5	BSI 06	8 × 11	G 1/4 M	650	12	3
DSF 1003BS	275	218	10 × 14	3	BSI 06	10 × 14	G 3/8 M	750	12	3
DSF 0805ES	275	218	8 × 11	5	ESI 07	8 × 11	G 1/4 M	650	12	3
DSF 1003ES	275	218	10 × 14	3	ESI 07	10 × 14	G 3/8 M	1100	12	3
DSF 0805IS	275	218	8 × 11	5	ISI 06	8 × 11	G 1/4 M	650	12	3
DSF 1003IS	275	218	10 × 14	3	ISI 06	10 × 14	G 3/8 M	833	12	3



DSFI

Stainless steel hose reels for **compressed air**

Suitable for use in a damp, corrosive atmosphere.

Lightweight, compact model for individual distribution of compressed air in the workplace.

Air supply to portable pneumatic tools and for close work.

Hose reel fitted with a tough, flexible polyurethane hose.



CHARACTERISTICS

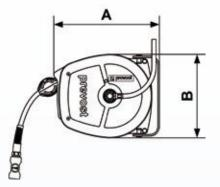
- AISI 304 stainless steel housing, composite internal parts in contact with the fluid
- Polyurethane hose with specific fabric braid, withstands heat and humidity
- 180° swivel bracket, wall or overhead mounting
- Air inlet: connected to the 360° rotating coupling at the centre of the housing, via the 1 m supply hose provided
- Temperature: -15°C to +40°C

OUTLET COUPLING

• Air outlet fitted with a stainless steel **prevo S1** quick safety coupling, offering hose whip protection and enabling single-press depressurisation and disconnection of pneumatic tools.

Coupling profile: European 7.2 - 7.4 mm profile





Reference	A	В	Hose diameter mm	Hose length m	Air outlet quick connection fitting		Hose reel outlet thread	Flow rate I/min at 6 bar	Pressure bar	Weight kg
DSFI 0805ESHE	275	218	8 × 12	5	ESI 07HE	8 × 12	G 1/4 M	650	12	3



DMF

Hose reels for compressed air

Versatile unit for close work Hose length: 10 metres

Air supply to portable pneumatic tools, blowers and cleaners, and for close work.

Flexible, abrasionresistant hose.



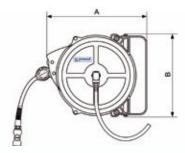
CHARACTERISTICS

- Hot-dip galvanised moulded steel body with UV-resistant polyester-based electrostatic powder paint
- Polyurethane hose reinforced with fabric braid
- 180° swivel bracket, wall or overhead mounting
- Air inlet: connected to a 360° swivel coupling at the centre of the housing, via a 1 m supply hose provided
- Temperature: -15°C to +40°C

OUTLET COUPLING *

Air outlet fitted with a **prevo S1** quick safety coupling, offering hose whip protection and enabling single-press depressurisation and disconnection of pneumatic tools.

- prevo S1 BSI quick safety coupling Coupling profile: British
- prevo S1 ESI quick safety coupling Coupling profile: European 7.2 - 7.4 mm profile
- prevo S1 ISI quick safety coupling Coupling profile: ISO 6150 series B



Reference	٨	D	Hose diameter	Hose length	Air outlet quick	Reel supply hose		Hose reel outlet	Flow rate	Pressure	Weight
neieleille	A	D	mm	m	connection fitting	mm	connector thread	thread	l/min at 6 bar	bar	kg
DMF 0810BS	350	287	8 × 12	10	BSI 06	8 × 12	G 3/8 F	G 1/4 M	500	12	8
DMF 0810ES	350	287	8 × 12	10	ESI 07	8 × 12	G 3/8 F	G 1/4 M	500	12	8
DMF 0810IS	350	287	8 × 12	10	ISI 06	8 × 12	G 3/8 F	G 1/4 M	500	12	8

* Check with us for other quick coupling profiles.



Reels for compressed air

Functional unit, available with 10,12 and 15-metre hose lengths

Air supply to portable pneumatic tools, blowers and cleaners, and for close work.

Polyurethane/thermoplastic hose with reinforced fabric braid.



CHARACTERISTICS

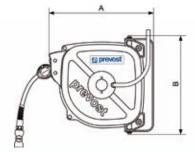
- Galvanised steel housing with UVresistant polyester-based electrostatic powder coating, treated steel spring
- PU/PVC hose
- Air inlet: connection via 1 m supply hose provided, fitted on 360° rotating coupling protected by a plastic cover.
- 180° swivel bracket, wall or overhead mounting
- Temperature: -15°C to +65°C

■ OUTLET COUPLING *

Air outlet fitted with a **prevo S1** quick safety coupling, offering hose whip protection and enabling single-press depressurisation and disconnection of pneumatic tools.

- prevo S1 BSI quick safety coupling Coupling profile: British
- prevo S1 ESI quick safety coupling Coupling profile: European 7.2 - 7.4 mm profile
- prevo S1 ISI quick safety coupling Coupling profile: ISO 6150 series B





Reference	А	В	Hose diameter	Hose length	Air outlet quick	Crimped supply hose to reel	Hose reel outlet	Flow rate	Pressure	Weight
nelelelice	A	D	mm	m	connection fitting	mm	thread	l/min at 6 bar	bar	kg
DRF 0812BS	340	302	8 × 12	12	BSI 06	8 × 12	G 1/4 M	500	12	5.8
DRF 0815BS	370	337	8 × 12	15	BSI 06	8 × 12	G 1/4 M	350	12	7.1
DRF 1010BS	340	302	10 × 14	10	BSI 06	10 × 14	G 3/8 M	750	12	5.7
DRF 1012BS	370	337	10 × 14	12	BSI 06	10 × 14	G 3/8 M	750	12	7
DRF 0812ES	340	302	8 × 12	12	ESI 07	8 × 12	G 1/4 M	500	12	5.8
DRF 0815ES	370	337	8 × 12	15	ESI 07	8 × 12	G 1/4 M	350	12	7.1
DRF 1010ES	340	302	10 × 14	10	ESI 07	10 × 14	G 3/8 M	900	12	5.7
DRF 1012ES	370	337	10 × 14	12	ESI 07	10 × 14	G 3/8 M	800	12	7
DRF 0812IS	340	302	8 × 12	12	ISI 06	8 × 12	G 1/4 M	500	12	5.8
DRF 0815IS	370	337	8 × 12	15	ISI 06	8 × 12	G 1/4 M	350	12	7.1
DRF 1010IS	340	302	10 × 14	10	ISI 06	10 × 14	G 3/8 M	833	12	5.7
DRF 1012IS	370	337	10 × 14	12	ISI 06	10 × 14	G 3/8 M	800	12	7



DRFI

Stainless steel hose reels for compressed air

Product suitable for use in damp and corrosive environments

AISI 304 stainless steel housing.

Air outlet coupling suitable for damp environments: 316L stainless steel seal and sleeve.

For use outdoors, on quaysides, in food processing plants, collective facilities, swimming pools, superstores.



CHARACTERISTICS

- AISI 304 stainless steel housing, composite internal parts in contact with the fluid
- PU/PVC hose
- Air inlet: connection via 1 m supply hose provided, fitted on 360° rotating coupling protected by a plastic cover
- 180° swivel bracket, wall or overhead mounting
- Temperature: -15°C to +65°C


■ OUTLET COUPLING

• Air outlet fitted with a stainless steel **prevo S1** quick safety coupling, offering hose whip protection and enabling single-press depressurisation and disconnection of pneumatic tools. *Coupling profile:*

European 7.2 - 7.4 mm profile

• Fluid: air





Reference	٨	R	Hose diameter	Hose length	Air outlet quick	Crimped supply hose to reel	Hose reel outlet	Flow rate	Pressure	Weight
петегенее		U U	mm	m	connection fitting	mm	thread	l/min at 6 bar	bar	kg
DRFI 1012ESHE	370	377	10 × 14	12	ESI 07HE	10 × 14	G 3/8 M	800	12	6.3

DRFB

Hose reels for **compressed air** with controlled hose return system

Extra-safe model

DRFB reels feature a controlled hose return system inside the housing.

A brake system ensures that the hose is reeled in smoothly and progressively.

This means that users can safely let go of a hose without it being reeled in unexpectedly fast.

CHARACTERISTICS

- Galvanised steel housing with UVresistant polyester-based electrostatic powder coating, treated steel spring
- PU/PVC hose
- Air inlet: connection via 1 m supply hose provided, fitted on 360° rotating coupling protected by a plastic cover
- Reels with controlled hose return are marked with a yellow travel limit stop
- 180° swivel bracket, wall or overhead mounting
- Temperature: -15°C to +65°C

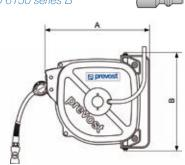


☑ OUTLET COUPLING *

Air outlet fitted with a **prevo S1** quick safety coupling, offering hose whip protection and enabling single-press depressurisation and disconnection of pneumatic tools.

- prevo S1 BSI quick safety coupling Coupling profile: British
- prevo S1 ESI quick safety coupling Coupling profile: European 7.2 - 7.4 mm profile
- prevo S1 ISI quick safety coupling Coupling profile: ISO 6150 series B

INNOVATION



Reference	Δ	В	Hose diameter	Hose length	Air outlet quick	Crimped supply hose to reel	Hose reel outlet	Flow rate	Pressure	Weight
nelelelice	A	D	mm	m	connection fitting	mm	thread	l/min at 6 bar	bar	kg
DRFB 0812BS	340	302	8×12	12	BSI 06	8 × 12	G 1/4 M	500	12	5.8
DRFB 0815BS	370	337	8×12	15	BSI 06	8 × 12	G 1/4 M	350	12	7.1
DRFB 1010BS	340	302	10×14	10	BSI 06	10 × 14	G 3/8 M	750	12	5.7
DRFB 1012BS	370	337	10×14	12	BSI 06	10 × 14	G 3/8 M	750	12	7
DRFB 0812ES	340	302	8 × 12	12	ESI 07	8 × 12	G 1/4 M	500	12	5.8
DRFB 0815ES	370	337	8 × 12	15	ESI 07	8 × 12	G 1/4 M	350	12	7.1
DRFB 1010ES	340	302	10 × 14	10	ESI 07	10 × 14	G 3/8 M	900	12	5.7
DRFB 1012ES	370	337	10 × 14	12	ESI 07	10 × 14	G 3/8 M	800	12	7
DRFB 0812IS	340	302	8 × 12	12	ISI 06	8 × 12	G 1/4 M	500	12	5.8
DRFB 0815IS	370	337	8 × 12	15	ISI 06	8 × 12	G 1/4 M	350	12	7.1
DRFB 1010IS	340	302	10 × 14	10	ISI 06	10 × 14	G 3/8 M	833	12	5.7
DRFB 1012IS	370	337	10 × 14	12	ISI 06	10 × 14	G 3/8 M	800	12	7



DRFINB

Stainless steel hose reels for **compressed air** with controlled hose return

Extra-safe model with stainless steel housing.

A brake system ensures that the hose is reeled in smoothly and progressively. This means that users can safely let go of a hose without it being reeled in unexpectedly fast.

For use outdoors, on quaysides, in food processing plants, collective facilities, swimming pools, superstores.

CHARACTERISTICS

- DRFINB reels feature a controlled hose return system inside the housing (yellow hose limit stop)
- AISI 304 stainless steel housing, composite internal parts in contact with the fluid
- Product suitable for use in damp and corrosive environments
- PU/PVC hose
- Air inlet: connection via 1 m supply hose provided, fitted on 360° rotating coupling protected by a plastic cover
- 180° swivel bracket, wall or overhead mounting
- Temperature: -15°C to +65°C

■ OUTLET COUPLING

• Air outlet fitted with a stainless steel **prevo S1** quick safety coupling, offering hose whip protection and enabling single-press depressurisation and disconnection of pneumatic tools.

Coupling profile: European 7.2 - 7.4 mm profile



- Fluid: air
- 316L stainless steel seal and sleeve



INNOVATION

Reference	A	В	Hose diameter mm	Hose length m	Air outlet quick connection fitting	Crimped supply hose to reel mm	Hose reel outlet thread	Flow rate I/min at 6 bar	Pressure bar	Weight kg
DRFINB 1012ESHE	370	337	10 × 14	12	ESI 07HE	10 × 14	G 3/8 M	800	12	6.3



DPF/DPF SM

Hose reels for compressed air

Industrial hose reel, range of 12 metres

This intermediate-sized industrial hose reel for compressed air covers **a wide range of needs.**

It can be installed on a pivoting bracket for wall or overhead mounting, or on a trolley enabling the reel to be moved around the workshop.

Hose reel fitted with a flexible, abrasion-resistant polyurethane hose.

CHARACTERISTICS

- Hot-dip galvanised moulded steel housing with UV-resistant polyesterbased electrostatic powder paint.
- Polyurethane hose reinforced with fabric braid
- 180° swivel mounting bracket
- Model on swivel bracket: ref. DPF SMO
- Air inlet: connected to the 360° rotating coupling at the centre of the housing, via the 1 m supply hose provided
- Temperature: -15°C to +40°C

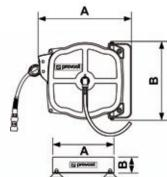


OUTLET COUPLING *

Air outlet with:

- prevo S1 BSI quick safety coupling Coupling profile: British
- prevo S1 ESI quick safety coupling Coupling profile: European 7.2 - 7.4 mm profile
- prevo S1 ISI quick safety coupling Coupling profile: ISO 6150 series B





Reference	A	В	Hose diameter	Hose length	Air outlet quick	Reel supply hose	Thread	Hose reel	Flow rate	Pressure	Weight
neicience	A	D	mm	m	connection fitting	mm	inlet connector	outlet thread	l/min at 6 bar	bar	kg
DPF 0812BS	377	317	8 × 12	12	BSI 06	8 × 12	G 3/8 F	G 1/4 M	500	12	9
DPF 0812ES DPF 1010ES	377 377	317 317	8 × 12 10 × 14	12 10	ESI 07 ESI 07	8 × 12 10 × 14	G 3/8 F G 3/8 F	G 1/4 M G 1/4 M	500 900	12 12	9 9
DPF 0812IS DPF 1010IS	377 377	317 317	8 × 12 10 × 14	12 10	ISI 06 ISI 06	8 × 12 10 × 14	G 3/8 F G 3/8 F	G 1/4 M G 3/8 F	500 833	12 12	9 9
DPF 0812 reel wi Mobile stand only			d: ref. DPF SMOSR)N	1							
DPF SMOSR DPF SMON	377 345	317 65	8 × 12	12	-	8 × 12	G 3/8 F	G 1/4 M	500	16	11 2.8



DGF

Hose reels for compressed air

Large-sized unit with wide range of flow rates

Oil-, grease- and water-resistant hose.

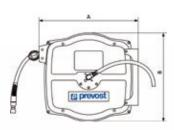
Large-sized reel covering a **wide range** of flow rates.

Supply to pneumatic tools with medium and high consumption.



CHARACTERISTICS

• Hot-dip galvanised moulded steel housing with UV-resistant polyesterbased electrostatic powder paint



- Rubber hose, with NBR (rubber neoprene) inner lining and CR-SBR (rubber neoprene) outer coating
- Fixed bracket
- Optional 140° swivel bracket: DGF PIV
- Air inlet: connected to the 360° rotating coupling at the centre of the housing, via the 1 m supply hose provided
- Temperature: -15°C to +40°C

OUTLET COUPLING *

Air outlet with:

- prevo S1 BSI quick safety coupling Coupling profile: British
- prevo S1 ESI quick safety coupling Coupling profile: European 7.2 - 7.4 mm profile
- prevo S1 ISI quick safety coupling Coupling profile: ISO 6150 series B.

Reference	А	В	Hose diameter	Hose length	Air outlet quick	Reel supply hose	Thread	Hose reel outlet	Flow rate	Pressure	Weight
Петегенсе			mm	m	connection fitting	mm	inlet connector	thread	l/min at 6 bar	bar	kg
DGF 0810BS DGF 0815BS DGF 0820BS	520 520 520	462 462 462	8 × 14 8 × 14 8 × 14	10 15 20	BSI 06 BSI 06 BSI 06	8 × 14 8 × 14 8 × 14	G 3/8 F G 3/8 F G 3/8 F	G 3/8 M G 3/8 M G 3/8 M	500 350 260	12 12 12	17 18.5 20
DGF 0810ES DGF 0815ES DGF 0820ES DGF 1010ES DGF 1015ES DGF 1310ES	520 520 520 520 520 520 520	462 462 462 462 462 462	8×14 8×14 8×14 10×17 10×17 13×20	10 15 20 10 15 10	ESI 07 ESI 07 ESI 07 ESI 07 ESI 07 ESI 07	8×14 8×14 8×14 10×17 10×17 13×20	G 3/8 F G 3/8 F G 3/8 F G 3/8 F G 3/8 F G 3/8 F G 1/2 M	G 3/8 M G 3/8 M G 3/8 M G 3/8 M G 3/8 M G 3/8 M G 1/2 M	500 350 260 900 700 1800	12 12 12 12 12 12 12	17 18.5 20 18 19 19
DGF 0810IS DGF 0815IS DGF 0820IS DGF 1010IS DGF 1015IS DGF 1310IS	520 520 520 520 520 520 520	462 462 462 462 462 462	8×14 8×14 8×14 10×17 10×17 13×20	10 15 20 10 15 10	ISI 06 ISI 06 ISI 06 ISI 06 ISI 06 ISI 08	8×14 8×14 8×14 10×17 10×17 13×20	G 3/8 F G 3/8 F G 3/8 F G 3/8 F G 3/8 F G 3/8 F G 1/2 M	G 3/8 M G 3/8 M G 3/8 M G 3/8 M G 3/8 M G 3/8 M G 1/2 M	500 350 260 833 700 1800	12 12 12 12 12 12 12	17 18.5 20 18 19 19

* Check with us for other quick coupling profiles.

DMO steel

Hose reels for compressed air

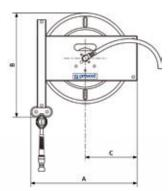
Professional unit covering a wide range of diameters and lengths

Technically proven model, featuring an **extremely robust hose.**

Withstands oil, grease, water and adverse weather conditions.

Model suitable for **a host** of configurations in extremely harsh conditions.





CHARACTERISTICS

- Hot-dip galvanised moulded steel housing with UV-resistant polyester-based electrostatic powder paint
- Rubber hose
- Steel protection spring for $13 \times 20 \text{ mm}$ diameter hose
- Fixed bracket
- Optional 140° swivel bracket: DMO PIV2
- Air inlet: connected to the 360° rotating coupling at the centre of the housing, via the 1 m supply hose provided
- Temperature: -15°C to +40°C

■ OUTLET COUPLING *

Air outlet with:



- prevo S1 ESI quick safety coupling Coupling profile: European 7.2 - 7.4 mm profile
- prevo S1 ISI quick safety coupling Coupling profile: ISO 6150 series B.



Deference	٨	D	С	Hose diameter	Hose length	Air outlet quick	Reel supply hose	Thread	Hose reel	Flow rate	Pressure	Weight
Reference	A	В		mm	m	connection fitting	mm	inlet connector	outlet thread	l/min at 6 bar	bar	kg
DM0 0810BS DM0 0815BS DM0 0820BS DM0 1010BS DM0 1015BS DM0 1020BS	485 485 485 485 485 485	475 475 475 475 475 475 475	237 237 237 237 237 237 237	8×14 8×14 8×14 10×17 10×17 10×17 10×17	10 15 20 10 15 20	BSI 06 BSI 06 BSI 06 BSI 06 BSI 06 BSI 06	8×14 8×14 8×14 10×17 10×17 10×17 10×17	G 3/8 F G 3/8 F G 3/8 F G 3/8 F G 3/8 F G 3/8 F G 3/8 F	G 3/8 M G 3/8 M G 3/8 M G 3/8 M G 3/8 M G 3/8 M G 3/8 M	500 350 260 750 700 660	12 12 12 12 12 12 12	16 17.5 19 17 19 22
DM0 0810ES DM0 0815ES DM0 0820ES DM0 1010ES DM0 1015ES DM0 1020ES DM0 1315ES	485 485 485 485 485 485 485 485	475 475 475 475 475 475 475 475	237 237 237 237 237 237 237 237	$\begin{array}{c} 8 \times 14 \\ 8 \times 14 \\ 8 \times 14 \\ 10 \times 17 \\ 10 \times 17 \\ 10 \times 17 \\ 13 \times 20 \end{array}$	10 15 20 10 15 20 15	ESI 07 ESI 07 ESI 07 ESI 07 ESI 07 ESI 07 ESI 07 ESI 07	$\begin{array}{c} 8 \times 14 \\ 8 \times 14 \\ 8 \times 14 \\ 10 \times 17 \\ 10 \times 17 \\ 10 \times 17 \\ 13 \times 20 \end{array}$	G 3/8 F G 1/2 M	G 3/8 M G 1/2 M	500 350 260 900 700 660 1400	12 12 12 12 12 12 12 12 12	16 17.5 19 17 19 22 22
DM0 0810IS DM0 0815IS DM0 0820IS DM0 1010IS DM0 1015IS DM0 1020IS DM0 1315IS	485 485 485 485 485 485 485 485	475 475 475 475 475 475 475 475	237 237 237 237 237 237 237 237	$\begin{array}{c} 8 \times 14 \\ 8 \times 14 \\ 8 \times 14 \\ 10 \times 17 \\ 10 \times 17 \\ 10 \times 17 \\ 13 \times 20 \end{array}$	10 15 20 10 15 20 15	ISI 06 ISI 06 ISI 06 ISI 06 ISI 06 ISI 06 ISI 08	$\begin{array}{c} 8 \times 14 \\ 8 \times 14 \\ 8 \times 14 \\ 10 \times 17 \\ 10 \times 17 \\ 10 \times 17 \\ 13 \times 20 \end{array}$	G 3/8 F G 1/2 M	G 3/8 M G 3/8 M G 3/8 M G 3/8 M G 3/8 M G 3/8 M G 1/2 M	500 350 260 833 700 660 1400	12 12 12 12 12 12 12 12	16 17.5 19 17 19 22 22



DGO steel

Hose reels for compressed air

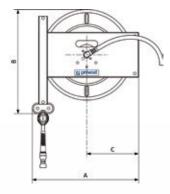
Large-size professional model, wide range of flow rates

Technically proven model, featuring an **extremely sturdy hose.**

Withstands oil, grease, water and adverse weather conditions.

Model suitable for a host of configurations in extremely harsh conditions.





CHARACTERISTICS

- Hot-dip galvanised moulded steel housing with UV-resistant polyesterbased electrostatic powder paint
- Rubber hose
- Features a polyamide hose protector for 10 × 17 mm diameter hose

Other hose diameters have a steel protection spring.

- Fixed bracket
- Optional 140° swivel bracket:
 DGO PIV2
- Air inlet: connected to the 360° rotating coupling at the centre of the housing, via the 1 m supply hose provided
- Temperature: -15°C to +40°C

OUTLET COUPLING *

Air outlet with:

- prevo S1 ESI quick safety coupling Coupling profile: European 7.2 - 7.4 mm profile
- prevo S1 ISI quick safety coupling Coupling profile: ISO 6150 series B
- ISG 11 quick safety coupling Coupling profile: ISO 6150 series B (model DGO 1610)

	$\neg \frown$
V	

Reference	Δ	D	C	Hose diameter	Hose length	Air outlet quick	Reel supply hose	Thread	Hose reel outlet	Flow rate	Pressure	Weight
nelelelice	A	D	U	mm	m	connection fitting	mm	inlet connector	thread	l/min at 6 bar	bar	kg
DG0 1025ES	485	475	237	10×17	25	ESI 07	10 × 17	G 3/8 F	G 3/8 F	500	12	26
DG0 1320ES	485	475	237	13×20	20	ESI 07	13 × 20	G 1/2 M	G 1/2 M	1000	12	27
DG0 1610ES	485	475	237	16×23	10	ESI 11	16 × 23	G 1/2 M	G 1/2 M	3000	16	25
DG0 1025IS	485	475	237	10 × 17	25	ISI 06	10 × 17	G 3/8 F	G 3/8 F	500	12	26
DG0 1320IS	485	475	237	13×20	20	ISI 08	13 × 20	G 1/2 M	G 1/2 M	1000	12	27
DG0 1610IS	485	475	237	16 × 23	10	ISI 11	16 × 23	G 1/2 M	G 1/2 M	3000	16	25
DGO 1610	485	475	237	16 × 23	10	ISG 11	16 × 23	G 1/2 M	G 1/2 M	3000	12	25



DLO

Hose reels for compressed air

High capacity model equipped with 11 mm quick coupling

Hose reel for air or water supply to tools with **medium and high consumption levels**, with long hose lengths.

For use in institutional facilities, superstores, public works, HGV servicing, etc.

CHARACTERISTICS

- Hot-dip galvanised moulded steel housing with UV-resistant polyesterbased electrostatic powder paint
- Rubber hose
- Steel protection spring
- Fixed bracket
- Optional 140° swivel bracket, ref. DLO PIV
- Air inlet: 1 m supply hose fitted on 360° rotating coupling
- Temperature: -15°C to +70°C

OUTLET COUPLING *

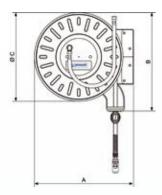
Air outlet with **11 mm** coupling:

- prevo S1 ISI and ESI quick safety coupling
- Coupling profile: European 10.4 (model DLO ES) Coupling profile: ISO 6150 series B (model DLO IS)
- ISG 11 quick safety coupling Coupling profile: ISO 6150 series B (model DLO)



prevost





Reference	Δ	В	C	Hose diameter	Hose length	Air outlet quick connection fitting	Hose reel inlet thread	Hose reel outlet	Flow rate	Pressure	Weight
NEIEIEILE	A	D	U	mm	m		แแยสน	thread	l/min at 6 bar	bar	kg
DLO 1330ES	615	610	550	13 × 20	30	ESI 11	G 1/2 M	G 1/2 M	850	16	39
DLO 1625ES	615	610	550	16 × 23	25	ESI 11	G 1/2 M	G 1/2 M	1700	16	41
DLO 1920ES	615	610	550	19 × 27	20	ESI 11	G 1 M	G 3/4 F	2400	16	42
DLO 1330IS	615	610	550	13 × 20	30	ISI 11	G 1/2 M	G 1/2 M	850	16	39
DLO 1625IS	615	610	550	16 × 23	25	ISI 11	G 1/2 M	G 1/2 M	1700	16	41
DLO 1920IS	615	610	550	19 × 27	20	ISI 11	G 1 M	G 3/4 F	2400	16	42
DLO 1330	615	610	550	13 × 20	30	ISG 11	G 1/2 M	G 1/2 M	850	12	39
DLO 1625	615	610	550	16 × 23	25	ISG 11	G 1/2 M	G 1/2 M	1700	12	41
DLO 1920	615	610	550	19 × 27	20	ISG 11	G 1 M	G 3/4 F	2400	12	42



DVO

Hose reels for compressed air

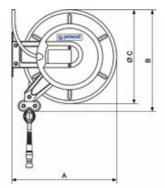
Supply to pneumatic tools in large work areas

The lightweight, flexible polyurethane hose can be **easily handled** despite its length (25 metres).

OUTLET COUPLING *

Air outlet with:

- prevo S1 ISI quick safety coupling Coupling profile: ISO 6150 series B (model DVO 1025IS)
- prevo S1 ESI quick safety coupling Coupling profile: European 7.2 - 7.4 mm profile




Prevost

Reference	A	R	C	Hose diameter	Hose length	Air outlet quick	Reel supply hose	Thread	Hose reel	Flow rate	Pressure	Weight
nelelelice				mm	m	connection fitting	mm	inlet connector	outlet thread	l/min at 6 bar	bar	kg
DV0 1025ES	460	447	413	10 × 14	25	ESI 07	10 × 14	G 3/8 F	G 3/8 M	500	12	23
DV0 1025IS	460	447	413	10 × 14	25	ISI 06	10 × 14	G 3/8 F	G 3/8 M	500	12	23

* Check with us for other quick coupling profiles.

20 Hose reels - Compressed air



prevost

CHARACTERISTICS

- Hot-dip galvanised moulded steel housing with UV-resistant polyesterbased electrostatic powder paint
- Braided polyurethane hose
- Three-position adjustable air outlet arm
- Fixed bracket
- Optional 140° swivel bracket, ref. DMO PIV2
- Air inlet: connection via 1 m supply hose provided, fitted on 360° rotating coupling protected by a plastic cover
- Max. temperature: -15°C to +40°C

Hose reels for **compressed air**

Portable hose reel

DMP

The metal structure of the hose reel enables it to be moved with ease, ensures stability on the floor and protects the hose.

The hose reel may also be wall-mounted at a fixed work station.

☑ CHARACTERISTICS

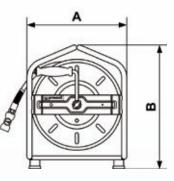
- Hot-dip galvanised steel housing and bracket, UV-resistant blue varnish coating
- Polyurethane / thermoplastic hose with fabric braid
- Collapsible winding handle
- Air inlet: 2 metres of hose fitted with a quick coupling connection fitting
- Temperature: -4°C to +70°C

OUTLET COUPLING

Air outlet with 6 mm coupling:

- prevo S1 ESI quick safety coupling
 - Coupling profile: European 7.2 - 7.4 mm profile
- prevo S1 ISI quick safety coupling Coupling profile: ISO 6150 series B





Reference	Deference	٨	D	Hose diameter	Hose length	Air outlet quick connection	Air supply fitting	Hose reel inlet	Hose reel outlet	Flow rate	Pressure	Weight
	NEIEIEILE	A	D	mm	m	fitting		thread	thread	l/min at 6 bar	bar	kg
	DMP 0830ES	310	385	8 × 12	30	ESI 07	ERP 07	G 1/4 M	G 1/4 M	400	12	8.4
	DMP 1025ES	310	385	10 × 14	25	ESI 07	ERP 07	G 3/8 M	G 3/8 M	600	12	8.4
	DMP 0830IS	310	385	8 × 12	30	ISI 06	IRP 06	G 1/4 M	G 1/4 M	400	12	8.4
	DMP 1025IS	310	385	10 × 14	25	ISI 06	IRP 06	G 3/8 M	G 3/8 M	600	12	8.4



DMO LS / DGO LS / DLO LS

Hose reels for low pressure water

Hose reel for industrial use: low pressure water supply

Cleaning, scouring, watering.

Industry, public works, institutional facilities, superstores.

Food grade rubber hose, withstands greases, animal and vegetable fats. Durable even at high temperatures.



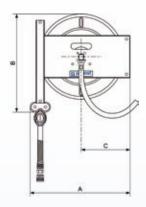
CHARACTERISTICS

- Hot-dip galvanised moulded steel housing with UV-resistant polyesterbased electrostatic powder paint
- Rubber hose
- Steel protection spring
- Fixed bracket
- Optional 140° swivel bracket: DMO PIV2
- Air inlet: 1 m supply hose fitted on 360° rotating coupling
- Temperature: -15°C to +60°C

OUTLET COUPLING

• Air outlet with automatic water coupling, standard profile, ELS 09





Reference	_	D		Hose diameter	Hose length	Air outlet quick	Reel supply hose	Supply connector	Hose reel outlet	Pressure	Weight
	A	D		mm	m	connection fitting	mm	thread	thread	bar	kg
DM0 1610LS DG0 1615LS DL0 1625LS DL0 1920LS	485 485 624 624	475 475 610 610	237 237 340 340	16 × 24 16 × 24 16 × 24 19 × 27	10 15 25 20	ELS 09 ELS 09 ELS 09 ELS 09	16 × 24 16 × 24 16 × 24 19 × 28	G 1/2 M G 1/2 M G 1/2 M G 1 M	G 1/2 M G 1/2 M G 1/2 M G 3/4 M	10 10 10 10	20 25 44 42





DMOILS / DGOILS / DLOILS

Stainless steel hose reel for low pressure water

Sector Water distribution at low pressure

The AISI 304 stainless steel body enables these reels to be used in environments where corrosion resistance is important.

They are suitable for use in industrial kitchens, slaughterhouses, dairies, food processing, chemical and pharmaceutical plants and swimming pools.



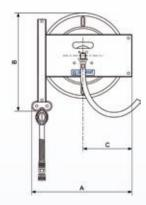
CHARACTERISTICS

- Stainless steel 304 housing
- Fixed bracket
- Optional 140° swivel bracket, ref. DMOI PIV2, DGOI PIV2, DLOI PIV
- Air inlet: 1 m supply hose fitted on 360° rotating coupling
- Temperature: -15°C to +60°C

OUTLET COUPLING

• Water outlet with automatic water coupling, standard profile, ELS 09.





Reference	٨	D	C	Hose diameter	Hose length	Air outlet quick	Reel supply hose	Supply connector	Hose reel outlet	Pressure	Weight
nelelelice	A	D	U	mm	m	connection fitting	mm	thread	thread	bar	kg
DMOI 1610LS DGOI 1615LS DLOI 1625LS DLOI 1920LS	485 485 624 624	475 475 610 610	237 237 340 340	16 × 24 16 × 24 16 × 24 19 × 27	10 15 25 20	ELS 09 ELS 09 ELS 09 ELS 09	16 × 24 16 × 24 16 × 24 19 × 27	G 1/2 M G 1/2 M G 1/2 M G 1 M	G 1/2 M G 1/2 M G 1/2 M G 3/4 M	10 10 10 10	20 25 44 42



DMO HP / DGO HP

Hose reels for hot water - high pressure

Solution Water distribution at high pressure

Applications: highpressure washers, high pressure hot water equipment, public works, food processing.

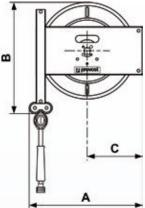


CHARACTERISTICS

- Hot-dip galvanised moulded steel housing with UV-resistant polyesterbased electrostatic powder paint
- Rubber hose
- Fixed bracket
- Optional 140° swivel bracket: DMO PIV2, DGO PIV2
- Air inlet: connected to the 360° rotating coupling in the centre of the housing
- Temperature: -40°C to +150°C



Optional connection hose (DMG KITHP) between hot water machine and HP reel.



Reference	<u>م</u>	D	C	Hose diameter	Hose length	Reel supply hose	Supply connector	Hose reel outlet	Pressure	Weight
nelelelice	A	D		mm	m	mm	thread	thread	bar	kg
DMO 0815HP DGO 0820HP	485 485	475 475	237 237	5/16" - 8 x 15 5/16" - 8 x 15	15 20	5/16" - 8 x 15 5/16" - 8 x 15	G 3/8 F G 3/8 F	G 3/8 M + 22 × 150 G 3/8 M + 22 × 150	400 400	16 21
Heavy-duty conne	ction ho	se for h	iot wate	r machine						
DMG KITHP3 DMG KITHP6				5/16" - 8 x 15 5/16" - 8 x 15	3 6		G 3/8 + 22 × 150 G 3/8 + 22 × 150	G 3/8 + 22 × 150 G 3/8 + 22 × 150	400 400	

DMO HPI / DGO HPI

Stainless steel hose reels for **hot water - high pressure**

Solution Water distribution at high pressure

The AISI 304 stainless steel body enables these reels to be used in environments where **corrosion resistance is important.**

They are suitable for use in industrial kitchens, slaughterhouses, dairies, food processing, chemicals and pharmaceutical plants and swimming pools.

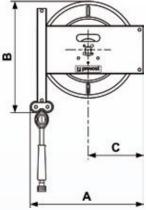


CHARACTERISTICS

- Stainless steel housing
- Rubber hose
- Fixed bracket
- Optional 140° swivel bracket, ref. DMOI PIV2, DGOI PIV2
- Air inlet: connected to the 360° rotating coupling in the centre of the housing
- Temperature: -40°C to +150°C



Optional connection hose (DMG KITHP) between hot water machine and HP reel.



Reference	^	D	0	Hose diameter	Hose length	Reel supply hose	Supply connector	Hose reel outlet	Pressure	Weight
Relefence	A	D		mm	m	mm	thread	thread	bar	kg
DMO 0815HPI DGO 0820HPI	485 485	475 475	237 237	5/16" - 8 x 15 5/16" - 8 x 15	15 20	5/16" - 8 x 15 5/16" - 8 x 15	G 3/8 F G 3/8 F	G 3/8 M + 22 \times 150 G 3/8 M + 22 \times 150	400 400	16 21
Heavy-duty conne	ction ho	se for h	iot wate	r machine						
DMG KITHP3 DMG KITHP6				5/16" - 8 x 15 5/16" - 8 x 15	3 6		G 3/8 + 22 × 150 G 3/8 + 22 × 150	G 3/8 + 22 × 150 G 3/8 + 22 × 150	400 400	



DMO GR / DGO GR / DMO OIL / DGO OIL

Hose reels for grease and oil

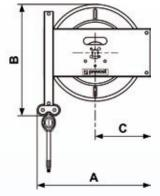
Direct supply from an oil or grease tank to the point of application.

Mechanical engineering, garages, service stations, lubrication and servicing facilities.

Hose withstands inorganic and organic oils, grease, water, water/oil emulsions, as well as abrasion and adverse weather conditions.



- Hot-dip galvanised moulded steel housing with UV-resistant polyesterbased electrostatic powder paint
- Synthetic rubber hose reinforced with two metal braids (grease hose reel) or one metal braid (oil hose reel)
- Fixed bracket
- Optional 140° swivel bracket: DMO PIV2 and DGO PIV2



o prevo

Reference	A	В	С	Fluid	Temperatures °C	Hose diam. mm	Hose length m	Reel supply hose mm	Supply connector thread	Hose reel outlet thread	Pressure bar	Weight kg
DMO 0610GR DMO 0615GR DGO 0620GR	485 485 485	475 475 475	237 237 237	Grease	-10°C to +100°C	6.3×15.5 6.3×15.5 6.3×15.5	10 15 20	6.3×15.5 6.3×15.5 6.3×15.5	G 1/4 F G 1/4 F G 1/4 F	G 1/4 M G 1/4 M G 1/4 M	400 400 400	18.5 20.5 27
DMO 13100IL DGO 13150IL DGO 13200IL	485 485 485	475 475 475	237 237 237	Oil	-10°C to +40°C	12.7 × 19 12.7 × 19 12.7 × 19	10 15 20	12.7 × 19 12.7 × 19 12.7 × 19	G 1/2 M G 1/2 M G 1/2 M	G 1/2 M G 1/2 M G 1/2 M	60 60 60	18 23 26.5





DGO OA

Hose reels for gas (welding facilities)

Dual rubber hose for oxygen and acetylene distribution, in compliance with **EN 559.**

Applications: oxy-welding, oxy-cutting.

☑ CHARACTERISTICS

• Hot-dip galvanised moulded steel

based electrostatic powder paint

• Air inlet: 2 × 1 m supply hoses fitted on 360° rotating coupling

Rubber hose

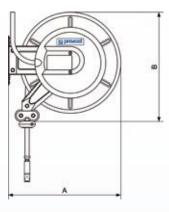
Fixed bracket

housing with UV-resistant polyester-

OUTLET COUPLING

 Outlets: model DGO 1015SIC equipped with quick safety couplings, on the oxygen hose and the acetylene hose, with non-return gas valves and flashback arrestors for welder protection.





p prevost

ACCTY.EM

Reference	^	D	Hose diam.	Hose length	Reel supply hose	Air outlet quick connection fitting	Pressure	Weight
Reference	A	D	mm	m	mm	Air outlet quick connection fitting	bar	kg
DG0 10150A	485	475	10 × 17	15	10 × 17	none	20	25
DG0 1015SIC	485	475	10 × 17	15	10 × 17	ISOFLAM safety coupling SIO 061810S2 - SIA 061810S2	Acetylene: 1.5 bar Oxygen: 12.5 bar	25



Hose reels without hose

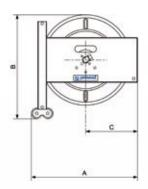
Low and high pressure

Reels delivered without hose, for fitting specific hoses



CHARACTERISTICS

- Galvanised steel housing with electrostatic paint, or 304 stainless steel housing
- Fixed bracket
- Optional 140° swivel bracket



Reference *	٨	D	C	Rotating coupling	Outlet	* Hose length capacity	Hose OD capacity	Body material	Weight
nelelelice	A	D	U U	inlet thread	on drum	m	mm		kg
DMO N DMO NI DGO NI DMO NHP DGO NHP DMO NHPI DGO NHPI	485 485 485 485 485 485 485	475 475 475 475 475 475 475 475	237 237 237 237 237 237 237 237	G 3/8 F G 1/2 F G 1/2 F G 3/8 F G 3/8 F G 3/8 F G 3/8 F	G 3/8 M G 1/2 M G 3/8 M G 3/8 M G 3/8 M G 3/8 M G 3/8 M	15 15 20 15 20 15 20	20 20 20 17 17 17 17	Steel Stainless steel Steel Steel Stainless steel Stainless steel Stainless steel	15 15 20 15 20 15 20

*: The capacity of the drum varies depending on the selected hose diameter.



Accessories

Swivel mounting brackets

Hose reel swivels through 140°.

The reel is stopped before it touches the side walls, preserving both the housing and the wall.

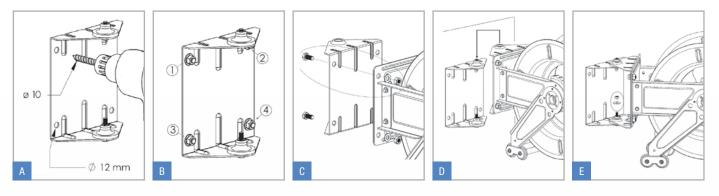
Quick and safe to install.

Easy to fit the hose reel mounted to the plate.

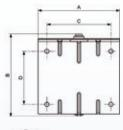
The spacing of the holes on the fixed bracket on the hose reel corresponds to the spacing on the swivel bracket.



▶ Installation of DMO PIV2 and DGO PIV2 brackets



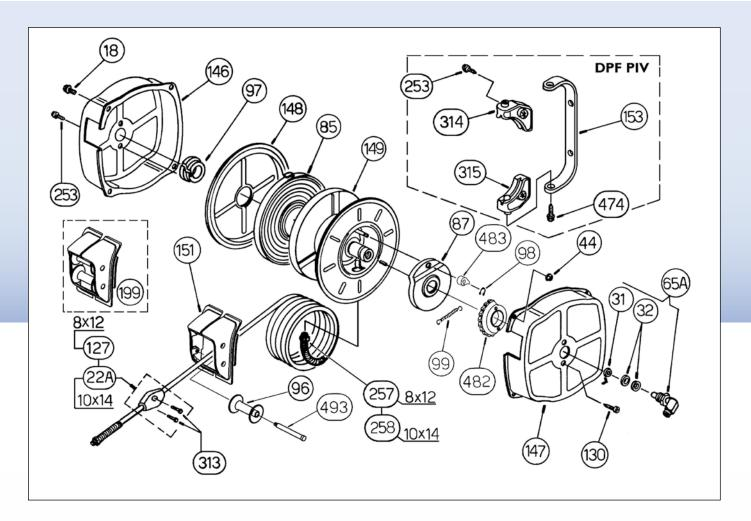
Reference	A	В	С	D	Material	For hose reels
DMO PIV2	180	205	150	150	Treated steel	Bracket for DMO
DGO PIV2	230	205	200	150	Treated steel	Bracket for DGO
DLO PIV	160	368	124	300	Treated steel	Bracket for DLO
DMOI PIV2	180	205	150	150	304 stainless steel	Bracket for DMOI
DGOI PIV2	230	205	200	150	304 stainless steel	Bracket for DGOI
DLOI PIV	160	368	124	300	304 stainless steel	Bracket for DLOI
DGF PIV	427	30	292	Diam. 10.5	Treated steel	





Spare parts

Typical exploded view - DPF hose reel



Spare parts for hose reels and spare hoses can be found on our website **www.prevost.eu** and in our general catalogue.

Each hose reel is presented as an exploded view with callouts corresponding to the list of part numbers.

All our ranges and new products are featured on www.prevost.eu.





All PREVOST automatic hose reels comply with the Machinery Directive 2006/42/EC.

The following rules are also applied:


- EN ISO 12100:2010-11-01 "Safety of machinery - General principles for design - Risk assessment and risk reduction"
- EN 13857:2008 "Safety of machinery Safety distances to prevent hazard zones being reached by upper and lower limbs"



Head office: PREVOST SAS C.S. 90208 74942 ANNECY-LE-VIEUX CEDEX - FRANCE Tel. +33 (0)4 50 64 04 45 - Fax +33 (0)4 50 64 00 10 E-mail: sales@prevost.eu - www.prevost.eu



PREVOST UK The Pavilions - Bridgefold Road Rochdale OL11 5BX - United Kingdom Tel. (+44) 0844 800 2788 - Fax (+44) 0844 800 2789 E-mail: sales@prevost-ltd.co.uk - www.prevost.eu







AUTHORISED DEALER

HR DOC13E

This document may not be held to be contractually binding. To provide better service for customers, Prevost reserves the right to alter product characteristics without notice. Published by Prevost - 10-2013